

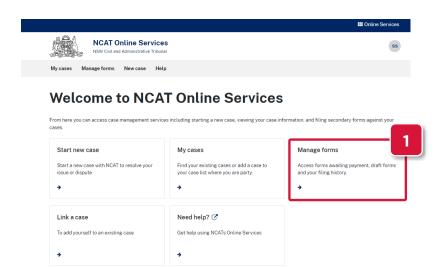
How To: View Draft Forms

Quick Reference Guide

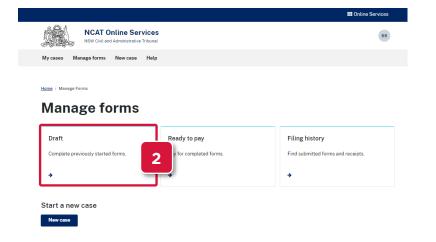
View Draft Forms

View Draft Forms

1. From the dashboard, select Manage forms



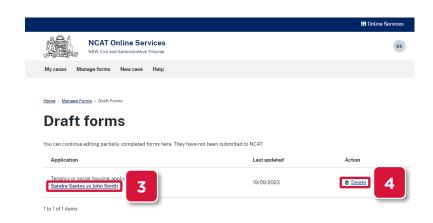
2. Select Draft



- 3. Either:
 - a. Continue with application:
 - Select the application name
 - Continue with the application
 - b. Delete draft = **Continue to next step**

View Draft Forms

View Draft Forms (cont')



- 4. Select Delete
- 5. Click **Confirm** on the pop up message

